SIEMENS



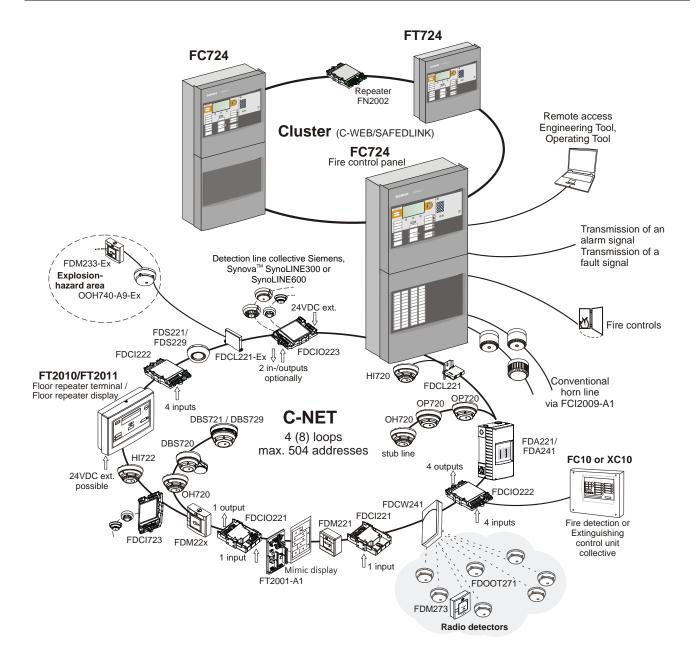
FC724 Cerberus[™] PRO

Fire control panel

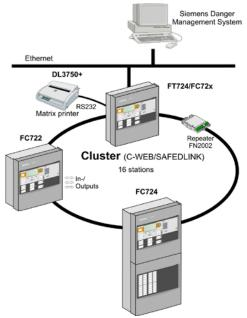
CE

Series FS720 (IP5)

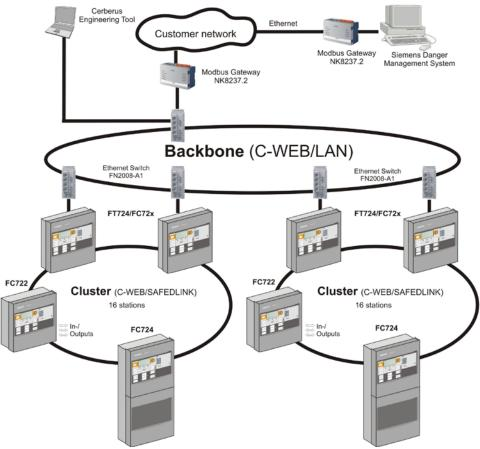
- Compact, prefabricated microprocessor-controlled fire control panel for the connection of up to 504 addresses
- Fire control panel can be used as stand-alone version or networked
- Up to 64 stations (fire control panels and fire terminals) can be connected in one network
- Integrated emergency operation function
- Redundant network node, degrade operation according to EN 54
- Fast Ethernet interface for heterogeneous network
- Integrated user-friendly operating unit
- Optional printer, key switch, LED indicators
- Slots for RS232, RS485 serial ports
- Emergency power supply for up to 72 h emergency power time
- Detection and automatic read-in (auto configuration) of all C-NET devices, providing immediate simple operation
- Processes signals from the Cerberus PRO FD720 detector series
- Floor repeater devices, alarm devices and mimic displays in the detector loop (C-NET)
- Flexible programming of complex applications and controls
- Stored data can be uploaded via remote access
- Firmware download of all processor controlled control panel components



Up to 32 fire control panels und fire control terminals can be connected in a single cluster (C-WEB/SAFEDLINK) or up to 16 stations when the cluster is connected to a danger management system.



Using a fiber-optic Backbone (C-WEB/LAN) up to 14 of the above mentioned clusters (with up to 16 stations each) can be networked. The entire network may contain up to 64 stations.



→ For details about system networking, please refer to product data sheet A6V10227649.

- The FC724 is a compact fire control panel with an integrated operating unit that can process signals from FD720 devices.
- The control panel can be used as a stand-alone unit or in a network.
- The control panel can be programmed with the user-friendly Cerberus-Engineering-Tool to create a system with great versatility.
- All detector lines are monitored for ground faults.
- Adaptation of the user text directly on the terminal or with the software engineering tool.
- Up to 2000 events can be stored according to various criteria.
- Automatic summer/winter time change.
- Connection of Siemens Danger Management System

Functional elements

Operating unit

The following are located on the operating unit:

- CPU module and the electronics for the operating unit
- Ethernet connection
- Slots for RS232, RS485 modules and networking modules (SAFEDLINK)
- Space for 'Kaba' or 'nordic' key switch
- Space for event printer

Periphery board

The following are located on the periphery board:

- Connection terminals for C-NET loops, remote transmission (alarm, fault), horn output, programmable control inputs/outputs, monitored alarm and fault output, degrade supply, power supply
- 2 plug-in position for loop extension (C-NET)

Power supply 150 W, emergency power supply

The power supply supplies the hardware and charges the batteries

- The batteries supply the emergency power in case of power failure

Housing

A pivoting mounting panel can be installed on the housing backplane to allow installation of:

- 1 fire brigade periphery module (for Germany)
- 1 sounder module (can also be mounted onto the U-rail TS35)

Configuration

The FXS7212 Cerberus-Engineering-Tool permits the system to be adapted to specific customers' requirements.

Application ranges

The FC724 is ideally suited for medium-sized applications, e.g. in industrial plant, regional banks, office complexes, etc. or when networked as part of much larger applications.

The FC724 can be used by the flexible cross-linking possibilities however also for extensive systems.

Operation

Each control panel has an integrated operating panel. Additionally the control unit can be operation for another separate FT724 operator terminal.

→ For details and further information, please refer to product data sheet A6V10207898.

Housing (Comfort)

FC724-ZA

FC724-ZE

With 48 indicator groups with each one red + yellow LED



4 Loops With power supply (150 W) Battery capacity max. 26 Ah



4 Loops With power supply (150 W) Battery capacity max. 26 Ah

Expansion FH7203-Z3

Housing (Comfort)

430 x 796 x 160 mm

FH7202-Z3

Housing (Standard) 430 x 398 x 160 mm



e.g. for additional batteries, operating add-on or

Event printer Space for batteries 2 x FA2003-A1 (7 Ah) or 2 x FA2004-A1 (12 Ah) or 2 x FA2006-A1 (26 Ah)



e.g. for additional batteries, operating add-on or Event printer Space for batteries 2 x FA2003-A1 (7 Ah) or 2 x FA2004-A1 (12 Ah) or 2 x FA2005-A1 (17 Ah) or 2 x FA2006-A1 (26 Ah)

FTO2001-A1

Event printer



Can be installed in all panels except RS232 module must be ordered separately

External printer

DL3750+

Matrix printer (Extern) RS232 interface



RS232 module must be ordered separately

Operating add-ons

FCM7213-Y3

48 indicator groups with each one red/green + yellow LED



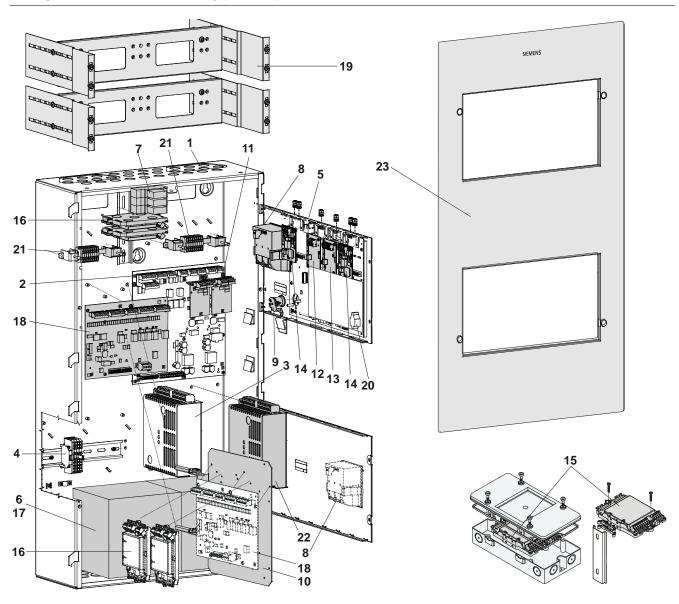
for retrofitting

FCM7214-Y3

96 display groups with one red/green + yellow LED



Configuration of FC724 in housing (Comfort)



Basic equipment		Designation	Notes	
1	Rear (Comfort)	FHA2003-A1		
2	Periphery board (4-Loop)	FCI2004-A1	Pos. 1-5 -> Basic equipment for each FC724-xx (Comfort)	
3	Power supply (SV 24V-150 W)	V24230-Z6-A4		
4	Mains terminals on DIN mounting rail TS35	_	Space for socket, relay modules, etc.	
5	Operating unit	FCM72xx-xx	Combined operating unit and CPU, incl. cover	
6	Space for batteries	-	2 x 12 V / 1726 Ah	
Expa	ansion			
7	Relay module	Z3B171	Relay for fire controls	
8	Event printer	FTO2001-A1	For event logging	
9	Key switch (Kaba)	FTO2005-C1	For operating access rights	
	Key switch (nordic)	FTO2006-B1		
10	Mounting plate	FHA2007-A1	E.g. for fire brigade peripheral	
11	Loop extension (FDnet/C-NET)	FCI2003-A1	For loop extension of 2 to 4, number of addresses remains the	
			same	
12	RS485 module (isolated)	FCA2002-A1	For peripheral devices with RS485 port	
13	RS232 module (isolated)	FCA2001-A1	For stations with RS232 port	
14	Networking module (SAFEDLINK)	FN2001-A1	For networking various stations	
15	Repeater (SAFEDLINK)	FN2002-A1	For the extension of the system bus C-WEB, max. 1 between 2 stations (mounting direct onto plane surface, onto a U-rail TS35 or in housings FDCH221)	
16	Sounder module	FCA2005-A1	For split-up of 1 to 4 conventional horn lines	

17	Battery (12 V, 17 Ah, VDS)	FA2005-A1	For emergency newer cumply	
	Battery (12 V, 26 Ah, VDS)	FA2006-A1	For emergency power supply	
18	Fire brigade periphery module	FCI2001-D1	For Germany (FBF, FSD, ÜE, FSE, ÖA, KL)	
19	19" mounting kit	FHA2016-A1	For the installation in 3 rd party housings	
20	License key Sx	FCA20xx	For special functions	
21	Cable kit (communication)	FCA2014-A1	For flexible cable connections to the modules on the operating unit	
22	Power supply kit (150 W, B)	FP2005-A1	For additional power supply	
23	FM blind 2 HU	FHA2015-A1	For the recess mounting of housings	

Technical data

Mains voltage	AC 98127 V / AC 196253 V
Power supply	150 W
Operating voltage	DC 2128.6 V
Operating voltage Operating current	max. 5 A
	2 x 12 V, 26 Ah
Battery capacity Battery monitoring	·
, i	yes
Mains monitoring	yes
Connectable detector series	Cerberus PRO FD720 (C-NET)
Number of lines	4 (0)
Loops (with loop extension) or Stub lines.	4 (8)
- Stub lines	8 (16) max. 504
Number of addresses	111ax. 504
Integrated inputs/outputs	
- Relay outputs	4
RT alarmRT Fault	1 1
	1
Monitored outputsAlarm	1
- Alailli - Fault	1
- Fault - Horn	2
Free programmable inputs/outputs	12
Operating unit	integrated
Plug-in position for RS232, RS485 serial ports	2
Plug-in position for networking modules	2
Plug-in position for loop extension	2
Mounting place for cable kit (communication)	2
Sounder module	
Ethernet connection RJ45	max. 2 1
Operating temperature	-8+42 °C
Storage temperature	-20+60 °C
Humidity (no condensation permitted)	≤95 % rel.
Dimensions (W x H x D)	400 700 400
- Without cover cap	430 x 796 x 160 mm
- With cover cap	430 x 796 x 188 mm
Color	DAL 7005
- Housing	grey, ~RAL 7035
- Cover	grey, ~RAL-Design 000 50 00
Protection category (IEC 60529)	IP30
Approvals	0200077
- VdS - LPCB	G209077
- LPCB - FM	126bn/07
— ГIVI	approved

09 (€ 0786	FC724	Siemens Switzerland Ltd; Gubelstrasse 22 CH-6301 Zug Technical data: see doc. A6V10210355
FC724 - Control and Indicating Equipment incl. S	SV24V150W - 150W/24VDC Power Supply Equipme in buildings	ent for use in fire detection and fire alarm systems installed
305/2011/EU (CPR): EN 54-2 / EN 54-4 ; 2004/1	108/EC (EMC): EN 50130-4 / EN 61000-6-3 ; 2006/9	5/EC (LVD): EN 60950-1 ; 2011/65/EU (RoHS): EN 50581
	e seen in the Declaration of Performance and the EC Support Center: Tel. +49 89 9221-8000 or http://siem	C Declaration of Conformity, which is obtainable via the ens.com/bt/download
	DoP No.: 0786-CPR-20722; DoC No.: CED-FC	0724

SV24V150W

Siemens Switzerland Ltd; Gubelstrasse 22 CH-6301 Zug Technical data: see doc. **008837**

SV24V150W - Power Supply Equipment 24VDC/150W for use in fire detection and fire alarm systems installed in buildings

305/2011/EU (CPR): EN 54-4; 2004/108/EC (EMC): EN 50130-4 / EN 61000-6-3; 2006/95/EC (LVD): EN 60950-1; 2011/65/EU (RoHS): EN 50581;

Declared performance and conformity can be seen in the Declaration of Performance and the EC Declaration of Conformity, which is obtainable via the Customer Support Center: Tel. +49 89 9221-8000 or http://siemens.com/bt/download

DoP No.: 0786-CPD-20775; DoC No.: CED-SV24V150W

Details for ordering

	Туре	Part no	Designation	Weight
Fire control panels	FC724-ZA	S54400-C30-A2	Fire control panel (4L)	18.280 kg
	FC724-ZE	S54400-C30-A3	Fire control panel (4L, 2LED)	19.200 kg
Expansion	Z3B171	BPZ:4843830001	Relay module 250 VAC / 10 A (1 relay)	0.042 kg
	FTO2001-A1	A5Q00010126	Event printer	0.250 kg
	_	A5Q00017619	Replacement printer rolls (10 rolls)	0.090 kg
	FTO2005-C1	A5Q00010113	Key switch (Kaba)	0.013 kg
	FTO2006-B1	A5Q00010129	Key switch (Nordic)	0.050 kg
	FHA2007-A1	A5Q00010151	Mounting plate	0.800 kg
	FCI2003-A1	A5Q00010136	Loop extension (FDnet/C-NET)	0.064 kg
	FCA2002-A1	A5Q00009923	RS485 module (isolated)	0.067 kg
	FCA2001-A1	A5Q00005327	RS232 module (isolated)	0.068 kg
	FN2001-A1	A5Q00012851	Network module (SAFEDLINK)	0.077 kg
	FN2002-A1	S24236-B2502-A1	Repeater (SAFEDLINK)	0.154 kg
	FCA2005-A1	A5Q00014866	Sounder module	0.140 kg
	FCA2014-A1	A5Q00023027	Cable kit (communication)	0.224 kg
	FCI2001-D1	A5Q00013100	Fire brigade periphery module	0.482 kg
	FH7202-Z3	S54400-B70-A101	Housing (Standard)	7.500 kg
	FH7203-Z3	S54400-B71-A101	Housing (Comfort)	15.000 kg
	FCM7211-Y3	S54400-F75-A1	Operating add-on (2xLED-ind.)	2.600 kg
	FHA2016-A1	A5Q00020179	19" mounting kit	3.000 kg
	FN2006-A1	S54400-A109-A1	Fiber network module (SM)	0.770 kg
	FN2007-A1	S54400-A110-A1	Fiber network module (MM)	0.770 kg
Additional power supply	FP2003-A1	A5Q00016005	Power supply kit (70 W)	0.650 kg
	FP2004-A1	A5Q00020825	Power supply kit (150 W) for installation in	1.366 kg
			empty housing	
	FP2005-A1	A5Q00018779	Power supply kit (150 W, B) for cascading	1.100 kg
Networks (backbone)	FN2008-A1	S54400-F94-A1	Ethernet-Switch	0.800 kg
	NK8237.2	S54461-C7-A1	Modbus GW	0.603 kg
	FHA2029-A1	S54400-B79-A1	Mounting kit for Ethernet switch (Comfort)	0.500 kg
	FHA2030-A1	S54400-B81-A1	Mounting kit for Ethernet switch (Large Ext.)	0.500 kg
Batteries	FA2005-A1	A5Q00019677	Battery (12 V, 17 Ah, VDS)	5.640 kg
	FA2006-A1	A5Q00019356	Battery (12 V, 26 Ah, VDS)	7.572 kg
Software license	FCA2033-A1	S54400-P154-A1	License key (S1)	0.010 kg
	FCA2034-A1	S54400-P155-A1	License key (S2)	0.010 kg
	FCA2035-A1	S54400-P156-A1	License key (S3)	0.010 kg
External printer	DL3750+	A5Q00023962	Matrix printer (external)	7.300 kg
Spare part	_	A5Q00023963	Black typewriter ribbon for printer DL3750+	0.078 kg

Siemens Switzerland Ltd
Infrastructure & Cities Sector
Building Technologies Division
International Headquarters
CPS Fire Safety
Gubelstrasse 22
CH-6301 Zug
Tel. +41 41 724 24 24
www.siemens.com/buildingtechnologies

© 2009 Copyright by Siemens Switzerland Ltd Data and design subject to change without notice. Supply subject to availability.

 Document no.
 A6V10207176_g_en_ Manual FS720

 Edition
 2014-06-21
 Section 1